







Former Czechoslovakia, now the Czech Republic

DATE OF PUBLICATION OF THE OFFICIAL VALID STANDARD:

21.5.1963

**UTILIZATION:** 

Pointing dog

**FCI-CLASSIFICATION:** 

Group 7

**Pointing Dogs** 

Section 1.3 Continental Pointing Dogs, « Griffon » type With working trial

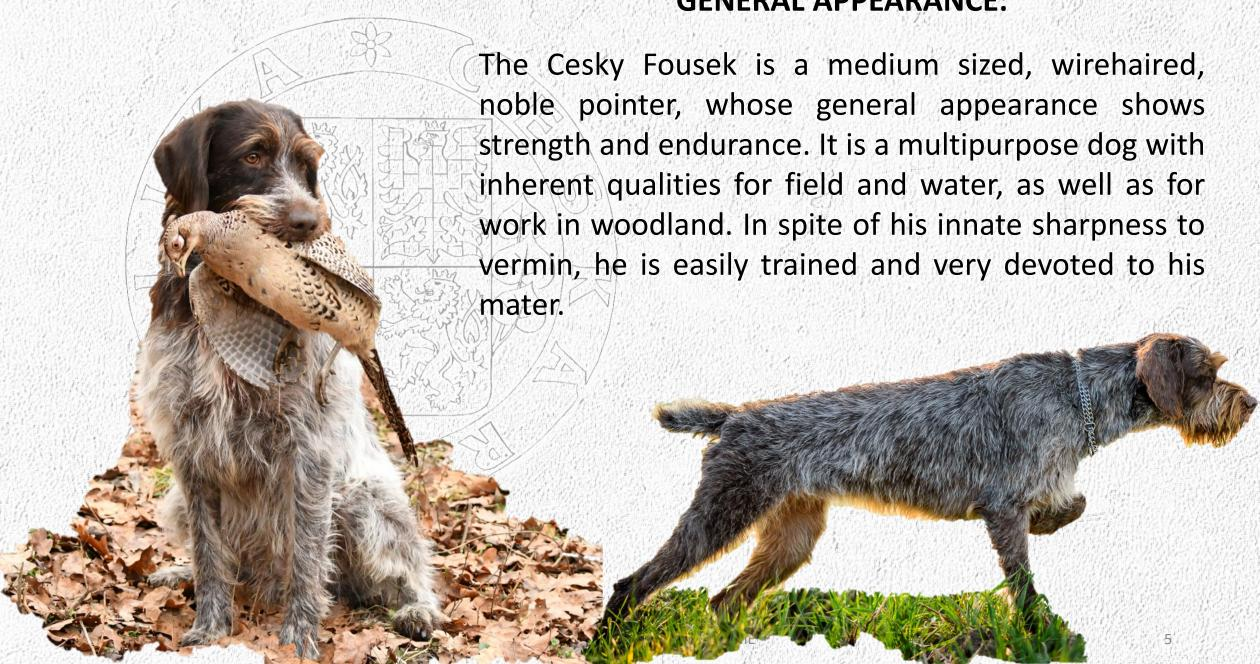




## **BRIEF HISTORICAL SUMMARY:**

The Cesky Fousek was the most widely kept wirehaired Pointing dog in the region of the present day Czech and Slovakian Republics in the time before the first World War. This World War and its consequences were responsible for the Cesky Fousek nearly dying out in the twenties. The regeneration of the breed was implemented. The foundation for this regeneration was brought about by some of the original typical specimen from which the modern type of Cesky Fousek was evolved by planned breeding. At present its numbers are in second place for all hunting breeds used in the Czech and Slovakian Republics.







## **HEAD**:

The lean, somewhat narrow and long head is set high on the neck. The muzzle is somewhat longer than the skull and the nasal bridge is moderately arched (Ram's nose).

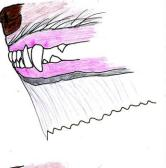


## **CRANIAL REGION:**

**Skull:** In the upper part of the forehead and the cranial region moderately domed and slightly rounded, somewhat broader in dogs than in bitches. The superciliary arches clearly defined and pronounced so that they emphasize the impression of angularity of the head and form deeper eye sockets. The occiput is barely noticeable.

**Stop:** Moderate, yet marked towards the forehead.

#### **CORRECT - SCISSOR BITE**



**INCORRECT - PINCER BITE** 



**INCORRECT - OVERBITE** 



**INCORRECT - UNDERBITE** 



#### **FACIAL REGION:**

**Nose:** Broad with open sensitive nostrils. The color of the nose leather must always be dark brown.

*Muzzle:* Narrows moderately from eyes to nose.

**Lips:** Fairly strongly developed; form a flexible edge to the muzzle, with the upper lip forming a moderate overlap.

Jaws/Teeth: Jaws strong, clearly defined and well muscled. Teeth strong, with scissor bite and full complement of teeth.



#### **FACIAL REGION:**

Eyes: The almond shaped eyes show a kind expression and denote an astute nature. The eye should be deep set, dark amber to deep chestnut in color. The eyelids fit close to the eye, which they enclose completely and are well developed; they are grey - black in color.




**CORRECT EAR SET** 



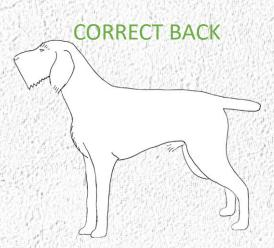
**INCORRECT- HIGH EAR SET** 

Ears: Leathers set on high and broad, narrowing markedly towards the tips. The length of the leathers reaches to two thirds of the cheeks and the end of the leathers are moderately rounded. They must lie close to the head.

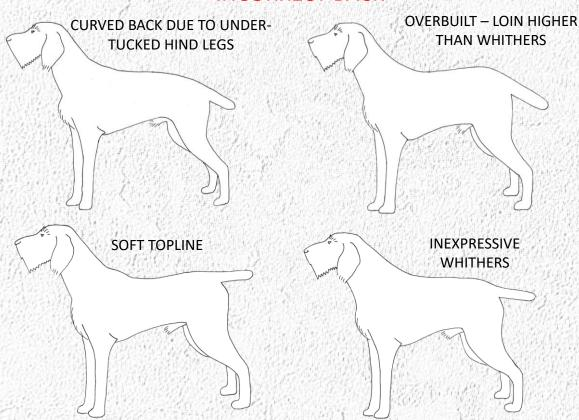


## **NECK:**

• Of medium length with well developed muscles, yet dry and set high at the withers. The crest of the neck is moderately arched.



#### **INCORRECT BACK**



## **BODY**:

**Back:** The short firm back slopes from the well developed withers towards the croup.

Loin: Short, relatively broad and moderately arched.

Croup: Moderately sloping, sufficiently broad and suitably long.



#### **BODY**:

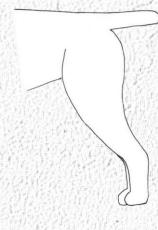
Chest: Together with the shoulder blade, seen from the front, the chest forms a lyre shape. The ribcage must be oval and its width in proportion to the overall build of the dog. The lower chest must reach at least to the elbow joint. The forechest should be well developed. Seen from the side, the sternum should protrude clearly. The ribcage is formed by well sprung ribs which are arranged in good proportion throughout its entire length.

**Underline and belly:** Should be somewhat tucked up to facilitate free movement, yet it must not give the impression of leanness.

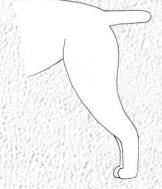
CORRECT CHEST

INCORRECT -SHALLOW CHEST

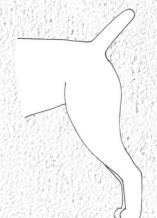
INCORRECT - INSUFFICIENT FORE-CHEST



#### **CORRECT TAIL SET**



**INCORRECT - LOW TAIL SET** 

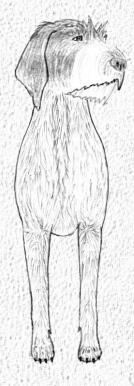


## TAIL:


The sacral bone must be positioned so that the musculature does not influence the tail carriage which should be horizontal or only very slightly upwards. Set-on should form a continuation of the topline. It is medium strong and docked by 3/5 of its length.

**INCORRECT - HIGH TAIL SET** 

#### CORRECT



#### **INCORRECT**



PINCHED ELBOWS; TOO NARROW; FEET TURNED OUT

BARREL-LEGGED; OUT AT ELBOW; TOEING IN

#### **LIMBS**

#### **FOREQUARTERS:**

Shoulder: The shoulder blade is distinguished by well developed muscles. The shoulder placement should be really sloping and form a blunt angle with the upper arm.

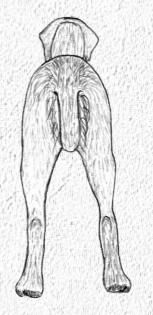
Elbow: Must be firmly made and muscled.

Forearm: Upright and straight with pronounced, dry muscles.

Pastern: Should be relatively short, almost vertical and only moderately sloping towards the front.

Forefeet: Compact; they have the shape of a blunt spoon, with well arched, tight toes and strong nails of dark grey to black color. The pads are thick and coarse and fully pigmented. There is a noticeable atrophied remnant of webbing between the toes.

#### CORRECT



**INCORRECT** 



BARREL-LEGGED



COW



NARROW



WIDE

## **HINDQUARTERS**:

Pelvis: Must be sufficiently long.

Upper thigh: Broad, with well developed muscles.

Lower thigh: Slopes backwards; must have correct angulation to enable flexible movement.

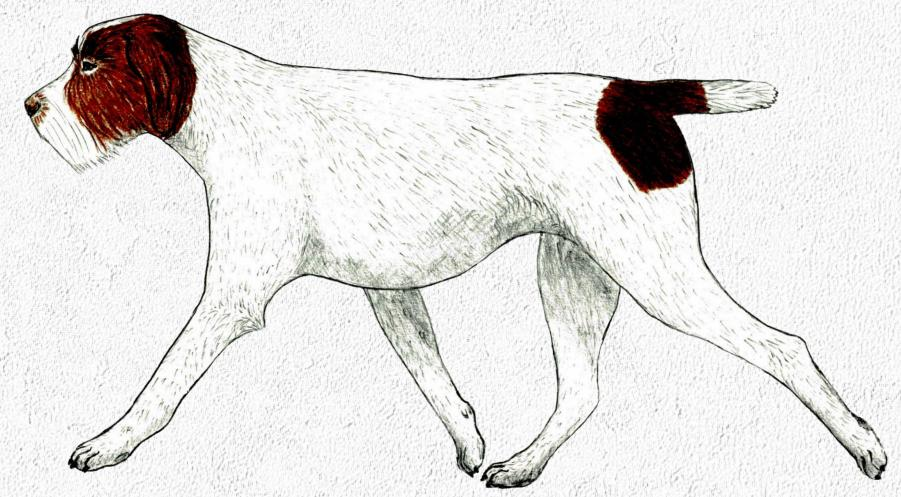
Hock joint: Not too high set, lean, with a long only moderately protruding heel bone.

Rear pastern: Almost vertical, short and adequately strong.

Hind feet: The same shape as the front feet. Dewclaws are removed.

# **GAIT / MOVEMENT:**

Movement should be completely regular at walk and trot with the backline showing barely any deflection and the footprints virtually covering each other at the trot.



## COAT

## Hair:

Make up of coat: The coat consists of three types of hair:

- Undercoat: Soft and dense, 1,5 cm long. Prevents dampness penetrating to the skin and is almost completely shed in the summer.
- Topcoat: 3 to 4 cm long, suitably harsh and coarse. Close fitting.
- Guard hair: 5 to 7 cm long, especially harsh and straight. Particularly noticeable on forechest, topline, flanks and shoulders.

On the front part of the front and hind legs, the coat is shorter and coarse; it is longer on their rear side, forming feathering. The tail must not have a brush on the underside.

Coat on head: On lower jaw as well as on lips, the hair is longer and softer, forming the beard, typical on this breed. The hair on the eyebrow points obliquely and noticeably upwards. The forehead, cranial region and cheeks are covered by short coarse hair. Leathers are covered by short, softer, smooth hair.

# STANDARD – BROWN WITH OR WITHOUT WHITE MARKINGS

#### STANDARD - DARK WHITE




Permitted colors are:

Dark roan with or without brown patches

• Brown with ticked markings on forechest and lower part of the limbs.

Brown without any markings



STANDARD - LIGHT WHITE

NON-STANDARD – MISSING TICKING; BLACK PIGMENT



# **SIZE AND WEIGHT:**

Height at the withers:

Males: 60 to 66 cm.

Females: 58 to 62 cm.

Weight:

Males: Minimum 28 kg, maximum

34 kg.

Females: Minimum 22 kg, maximum

28 kg.



**FAULTS**: Any departure from the foregoing points should be considered a fault and the seriousness with which the fault should be regarded should be in exact proportion to its degree and its effect upon the health and welfare of the dog.

- Wrong proportion between length of the body and height at withers.
- Short, wedge shaped or round head.
- Protruding eyes. Eye color other than as laid down in the standard.
- Leathers too long or too low set.
- Neck too strong and too short with loose skin.
- Withers insufficiently defined.
- Steep croup.
- Insufficiently developed forechest, insufficiently defined sternum.
- Splayed feet or harefoot. Too much hair on feet.
- Coat too fine, too short or too long.
- Insufficiently defined beard or eyebrows.
- Lack of pigment.
- Predominance of white color (particolor is not permitted).

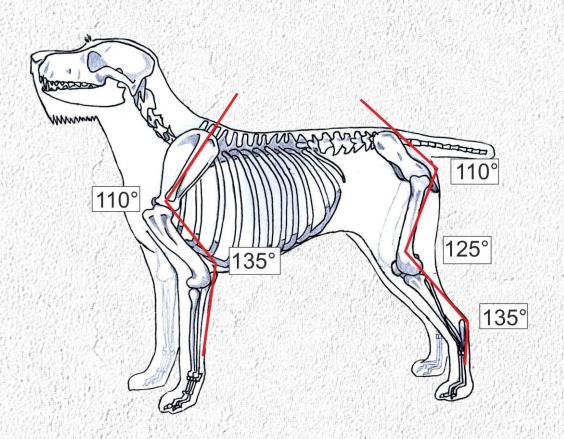


# **DISQUALIFYING FAULTS:**

- Aggressive or overly shy dogs.
- Any dog clearly showing physical of behavioral abnormalities.

## **N.B.:**

- Male animals should have two apparently normal testicles fully descended into the scrotum.
- Only functionally and clinically healthy dogs, with breed typical conformation should be used for breeding.



#### **MAIN MEASUREMENTS:**

	Males	Females
Body weight	34 kg	25 kg
Height at shoulder	63 cm	60 cm
Length of head	28 cm	23 cm
Length of skull	13 cm	11 cm
Width of skull	12 cm	10 cm
Length of bridge of nose	14 cm	11 cm
Width of chest	20 cm	18 cm
Depth of chest	25 cm	23 cm
Length of back	56 cm	53 cm
Girth behind elbows	80 cm	72 cm
Girth at last rib	72 cm	64 cm

#### **ANGULATIONS:**

Between shoulder-blade and upper arm 110 degrees.

Between upper arm and radius 135 degrees.
Between pelvis and upper thigh 110 degrees.
Between upper and lower thigh 125 degrees.
Between lower thigh and hind pastern 135 degrees.



